Name	Date
Mr. Schlansky	Geometry

## Constructions Review Sheet

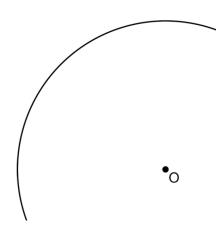
1. Using a compass and straightedge, construct the angle bisector of ∠ABC shown below. [Leave all construction marks.]



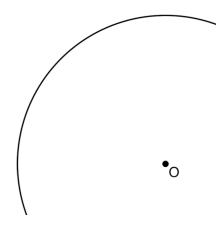
2. Using a compass and straightedge, and  $\overline{AB}$  below, construct an equilateral triangle with all sides congruent to  $\overline{AB}$ . [Leave all construction marks.]



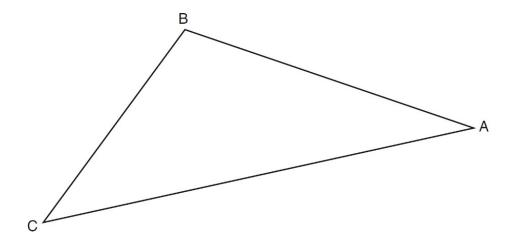
3. Using a straightedge and compass, construct a hexagon inscribed in circle O below. [Leave all construction marks.]



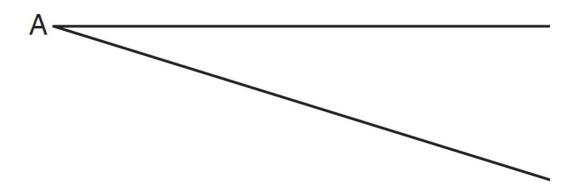
4. Using a straightedge and compass, construct a square inscribed in circle O below. [Leave all construction marks.]



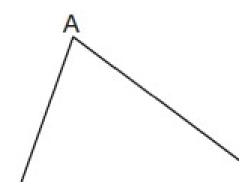
5. Using a compass and straightedge, construct a median to side AB. [Leave all construction marks.]



6. On the diagram of  $\triangle ABC$  shown below, use a compass and straightedge to construct an altitude from B to side  $\overline{AC}$ . [Leave all construction marks.]



7. Triangle ABC is shown below. Using a compass and straightedge, construct the dilation of  $\triangle ABC$  centered at B with a scale factor of 2. [Leave all construction marks.]



8. Construct the line of reflection for the following:

